6



From Conceptualization to Implementation: FAIR Assessment of Research Data Objects

COLLECTION: RDA

PRACTICE PAPER

ANUSURIYA DEVARAJU (D) MUSTAPHA MOKRANE (D) LINAS CEPINSKAS (D) ROBERT HUBER (D) PATRICIA HERTERICH (D) JERRY DE VRIES (D) VESA AKERMAN (D) HERVÉ L'HOURS (D) JOY DAVIDSON (D) MICHAEL DIEPENBROEK (D)

*Author affiliations can be found in the back matter of this article

]u[ubiquity press

ABSTRACT

Funders and policy makers have strongly recommended the uptake of the FAIR principles in scientific data management. Several initiatives are working on the implementation of the principles and standardized applications to systematically evaluate data FAIRness. This paper presents practical solutions, namely metrics and tools, developed by the FAIRsFAIR project to pilot the FAIR assessment of research data objects in trustworthy data repositories. The metrics are mainly built on the indicators developed by the RDA FAIR Data Maturity Model Working Group. The tools' design and evaluation followed an iterative process. We present two applications of the metrics: an awareness-raising self-assessment tool and an automated FAIR data assessment tool. Initial results of testing the tools with researchers and data repositories are discussed, and future improvements suggested including the next steps to enable FAIR data assessment in the broader research data ecosystem.

CORRESPONDING AUTHOR: Anusuriya Devaraju

Terrestrial Ecosystem Research Network (TERN), Goddard Building (Bld8, Rm156), University of Queensland, St Lucia 4072, Australia

a.devaraju@uq.edu.au

KEYWORDS:

FAIR Principles; Metrics; Data Assessment; FAIRsFAIR; RDA Recommendation

TO CITE THIS ARTICLE:

Devaraju, A, Mokrane, M, Cepinskas, L, Huber, R, Herterich, P, de Vries, J, Akerman, V, L'Hours, H, Davidson, J and Diepenbroek, M. 2021. From Conceptualization to Implementation: FAIR Assessment of Research Data Objects. *Data Science Journal*, 20: 4, pp. 1–14. DOI: https:// doi.org/10.5334/dsj-2021-004

1. INTRODUCTION

Data is an essential research asset. The 15 high-level FAIR data principles support informed reuse of data by enabling the Findability, Accessibility, Interoperability, and Reusability of digital resources (FORCE11, 2014). The FAIRsFAIR¹ project contributes to the uptake of the FAIR data principles into the European Open Science Cloud (EOSC) by developing practical solutions (e.g., expertise, recommendations, training and tools) that facilitate the application of the principles throughout the research data life cycle. The European Commission Expert Group on FAIR Data recommended that assessment metrics elaborating FAIR principles and tools implementing the metrics must be developed and piloted to facilitate the assessment of research data FAIRness by humans and machines (European Commission Expert Group on FAIR Data, 2018). In response to these recommendations, several groups have proposed assessment metrics to evaluate the implementation of the principles, notably the work undertaken by the FAIR Data Maturity Model Working Group (2020).

Current FAIR data assessment work addresses 'what' can be evaluated through metrics. A gap remains in 'how' these metrics can be tested in practice. The RDA FAIR Data Maturity Model Working Group notes "the exact way to evaluate data based on the core criteria is up to the owners of the evaluation approaches, taking into account the requirements of their community" (Herczog et al., 2019). The FAIRsFAIR project is implementing and testing FAIR data assessment metrics with several FAIR stakeholders following an iterative and use case-driven approach. The work presented in this paper started with the conceptualization of a set of metrics and is now moving to building pilots to support FAIR assessments of data objects from selected Trustworthy Digital Repositories (TDR) that are FAIR-aligned, in particular those that are CoreTrustSeal certified (Devaraju and Herterich, 2020). FAIR principles may be applied to any digital object. We are concerned with a subset of digital objects: research data (referred to as 'data objects' in this paper) that are data collected, measured, or created for the purposes of scientific analysis.

Following an overview of related work (section 2), this paper presents:

- A range of scenarios offering insights into the FAIR assessment at different stages of the data life cycle and two ongoing priority use cases (section 3).
- A minimum set of core metrics for the FAIR assessment of research data, building on existing work, including RDA outputs and evaluated and refined through several iterations. Experiences on adopting the work are discussed (section 4).
- Tools (FAIR-Aware and F-UJI) that apply the metrics in the selected use cases and the results of the evaluation carried out with FAIR stakeholders (section 5).

The conclusion addresses lessons learned and future work.

2. RELATED WORK

The metrics proposed in this paper were developed based on work described below.

The RDA FAIR Data Maturity Model WG² developed a set of indicators with maturity levels, primarily intended to provide input to implementers of evaluation tools for measuring data FAIRness. This work focuses on 'what' should be evaluated and does not aim at elaborating 'how' the indicators could be evaluated in practice. FAIRsFAIR adopted³ this RDA recommendation and built the FAIRsFAIR metrics on these WG indicators. Further improvement was made to adjust the indicators to suit the requirements of the use cases and to define practical tests against the metrics (more details provided in section 4).

The WDS/RDA Assessment of Data Fitness for Use WG⁴ developed criteria that cover the FAIR principles as well as data quality and data curation aspects, which are intended to serve as 'add-ons' to the CoreTrustSeal Repository Certification requirements. The WG prototyped an

¹ https://www.fairsfair.eu.

² https://www.rd-alliance.org/groups/fair-data-maturity-model-wg.

³ https://www.fairsfair.eu/news/fairsfair-adopts-rda-fair-data-maturity-model.

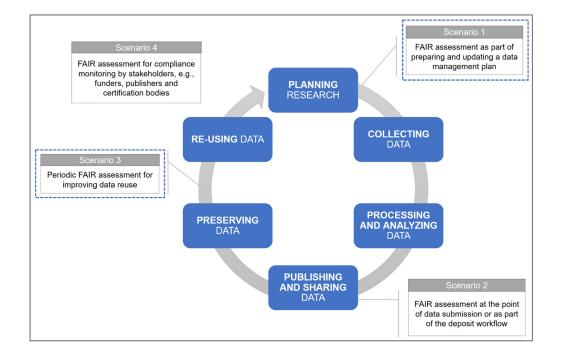
⁴ https://www.rd-alliance.org/groups/assessment-data-fitness-use.

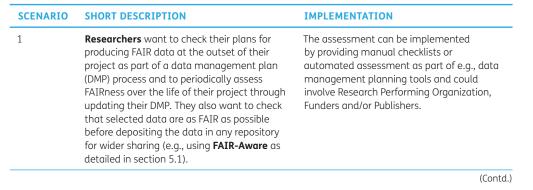
online questionnaire (Austin et al., 2019) for reviewers to assess data on the criteria manually. We compared the criteria and their mapping against the CoreTrustSeal requirements when developing the object metrics.

Data Archiving and Networked Services (DANS) developed two prototypes to demonstrate the assessment of data FAIRness by different stakeholders. FAIRdat⁵ is aimed at data reviewers, whereas FAIR enough?⁶ addresses less data experienced researchers with a focus on increasing their understanding of what FAIR data means. The experiences and feedback gathered on the FAIRdat tool and the FAIR enough? checklist were used as input for the FAIR-Aware self-assessment tool (section 5.1).

3. FAIR DATA ASSESSMENT SCENARIOS

The FAIRness of a data object can be assessed manually, semi- or automatically at several stages across the research lifecycle (as shown in *Figure 1*). To better understand what needs to be considered when implementing FAIR assessments as suggested in *Figure 1*, we developed a set of scenarios (Devaraju and Herterich, 2020). *Table 1* explores implementation scenarios, the motivations of the stakeholder groups involved in carrying out the assessment, the stage of the research lifecycle during which the assessment would occur, and considers the resources that would be needed to implement the described assessment. Additional scenarios may be identified through ongoing consultation with relevant stakeholders. Dotted lines in *Figure 1* represent the use cases addressed by the project.





 $5 \qquad https://docs.google.com/forms/d/e/1FAIpQLSd8_pd2r2SnjCVfCC3CHhEUHZzv2MTRC3RTh0S2YTvbVJj87Q/viewform.$

6 https://docs.google.com/forms/d/e/1FAIpQLSf7t1Z9IOBoj5GgWqik8KnhtH3B819Ch6lD5KuAz7yn0I0Opw/ viewform.

Devaraju et al. Data Science Journal DOI: 10.5334/dsj-2021-004 3

Table 1Scenarios for FAIRdata assessment.

Figure 1 Research data lifecycle.

SCENARIO	SHORT DESCRIPTION	IMPLEMENTATION
2	Data repositories and researchers want to make it easier to provide FAIR data during the deposit process and at the point of submission to the repository.	This can be implemented by either a manual, automatic or semi-automatic checklist tool tailored to a repository's data curation practice or by implementing a repository feature to automatically check certain aspects as part of the deposit workflow.
3	Data repositories want to periodically re- assess the FAIRness of the datasets they hold (e.g., using F-UJI as detailed in section 5.2).	This would support an internal review of data service provision and can be implemented by an automated assessment tool for published datasets.
4	Additional stakeholders (e.g., funding bodies, publishers, and certification bodies) may want to monitor research data compliance and adjust their policies and requirements accordingly.	The assessment tool to address scenario 3 can be adapted and integrated with the stakeholder's processes.

Devaraju et al. Data Science Journal DOI: 10.5334/dsj-2021-004

4. DATA OBJECT ASSESSMENT METRICS

To systematically measure the extent to which research data objects are FAIR, we propose a set of 15 core metrics (v0.3) (see *Table 2*). *Figure 2* illustrates the development stages of the metrics. The first release (v0.1) of the FAIRsFAIR candidate metrics were derived from the consolidation of draft data maturity indicators⁷ proposed by the FAIR Data Maturity Model Working Group, and prior work carried out by the project partners such as WDS/RDA Assessment of Data Fitness for Use checklist, FAIRdat, and FAIR enough?. A mapping of FAIRsFAIR metrics to the criteria

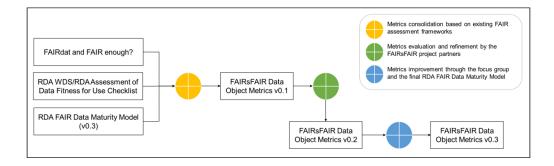


Figure 2 The Development of the FAIRsFAIR Data Object Metrics.

FAIRSFAIR OBJECT METRIC	RDA FAIR DATA MATURITY MODEL	ADOPTION AND IMPROVEMENT	
FsF-F1-01D Data is assigned a globally unique identifier.	RDA-F1-02D Data is identified by a globally unique identifier	No changes to the indicator, but assessment details and related resources are specified.	
FsF-F1-02D	RDA-F1-01D	Merged two overlapping	
Data is assigned a persistent identifier.	Data is identified by a persistent identifier	indicators on persistence and resolvability.	
	RDA-A1-03D		
	Data identifier resolves to a digital object		
FsF-F2-01M	RDA-F2-01M	Refined the indicator by clarifying core metadata descriptors.	
Metadata includes descriptive core elements (creator, title, data identifier, publisher, publication date, summary, and keywords) to support data findability.	Rich metadata is provided to allow discovery		

Table 2FAIRsFAIR ObjectAssessment Metrics (v0.3).

(Contd.)

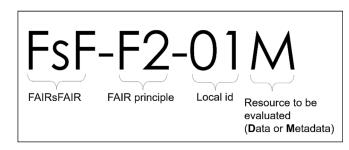
4

FAIRSFAIR OBJECT METRIC	RDA FAIR DATA MATURITY MODEL	ADOPTION AND IMPROVEMENT	
FsF-F3-01M	RDA-F3-01M	No changes to the indicator	
Metadata includes the identifier of the data it describes.	Metadata includes the identifier for the data	but its assessment verifies the identifiers of the data and data content.	
FsF-F4-01M	RDA-F4-01M	Rephrased to avoid jargon	
Metadata is offered in such a way that it can be retrieved by machines.	Metadata is offered in such a way that it can be harvested and indexed	and put emphasis on automated (machine-aided retrieval.	
FsF-A1-01M	RDA-A1-01M	Extended the assessment	
Metadata contains access level and access conditions of the data.	Metadata contains information to enable the user to get access to the data	by distinguishing access conditions by different data types.	
FsF-A2-01M	RDA-A2-01M	Narrowed down the scope of	
Metadata remains available, even if the data is no longer available.	Metadata is guaranteed to remain available after data is no longer available	the assessment to deleted or replaced objects. On a practical level, this indicator applies to repository assessment as continued access to metadata depend on a data repository's preservation practice.	
FsF-I1-01M	RDA-I1-02M	No changes to the indicator	
Metadata is represented using a formal knowledge representation language.	Metadata uses machine- understandable knowledge representation	but assessment details and related resources are specified.	
FsF-I1-02M	RDA-I1-01M	Distinguished two types of	
Metadata uses semantic resources.	Metadata uses knowledge representation expressed in standardized format	semantic resources which comprise the resources for modelling data (e.g., dcat) and the other for describing 'contents' (e.g., taxonomy).	
FsF-I3-01M	RDA-I3-01M	Merged overlapping	
Metadata includes links between the data and its	Metadata includes references to other metadata	indicators as a data object may be linked to n-types of related entities.	
related entities.	RDA-I3-02M		
	Metadata includes references to other		
	data		
	data RDA-I3-02D		
	RDA-I3-02D Metadata includes references to other		
	RDA-I3-02D Metadata includes references to other metadata		
FsF-R1-01MD	RDA-I3-02D Metadata includes references to other metadata RDA-I3-04M Metadata includes qualified references		
FsF-R1-01MD Metadata specifies the content of the data.	RDA-I3-02D Metadata includes references to other metadata RDA-I3-04M Metadata includes qualified references to other data	of metadata plurality, which examines if the contents of a dataset are specified in th metadata, and it should be	
Metadata specifies the content	RDA-I3-02D Metadata includes references to other metadata RDA-I3-04M Metadata includes qualified references to other data RDA-R1-01M Plurality of accurate and relevant	of metadata plurality, which examines if the contents of a dataset are specified in th metadata, and it should be an accurate reflection of the actual data deposited. Combined indicators.	
Metadata specifies the content of the data.	RDA-I3-02D Metadata includes references to other metadata RDA-I3-04M Metadata includes qualified references to other data RDA-R1-01M Plurality of accurate and relevant attributes are provided to allow reuse	of metadata plurality, which examines if the contents of a dataset are specified in th metadata, and it should be an accurate reflection of the actual data deposited.	
Metadata specifies the content of the data. FsF-R1.1-01M Metadata includes license information under which data	RDA-I3-02D Metadata includes references to other metadata RDA-I3-04M Metadata includes qualified references to other data RDA-R1-01M Plurality of accurate and relevant attributes are provided to allow reuse RDA-R1.1-01M RDA-R1.1-01M Metadata includes information about the licence under which the data can	an accurate reflection of the actual data deposited. Combined indicators. Standard and bespoke licenses are verified as part	

FAIRSFAIR OBJECT METRIC	RDA FAIR DATA MATURITY MODEL	ADOPTION AND IMPROVEMENT
FsF-R1.2-01M Metadata includes provenance information about data creation or generation.	RDA-R1.2-01M Metadata includes provenance information according to community- specific standards	Refined by providing minimal metadata properties representing data provenance.
FsF-R1.3-01M Metadata follows a standard recommended by the target research community of the data.	RDA-R1.3-01M Metadata complies with a community standard	Rephrased for clarity and to highlight the research community.
FsF-R1.3-02D Data is available in a file format recommended by the target research community.	RDA-R1.3-01D Data complies with a community standard	Rephrased for clarity and extended the assessment to cover both open and future- proof file formats.

Devaraju et al. Data Science Journal DOI: 10.5334/dsj-2021-004

used in the above frameworks was developed to identify similarities and differences in their interpretation and representations. The comparison resulted in the first release of domainagnostic core metrics, detailed in the report (Devaraju and Herterich, 2020). In the next release (Devaraju et al., 2020c), the project partners further refined the metrics, taking into account the primary use cases' scope and requirements (section 5). The metrics were further improved based on focus group feedback and descriptions were updated based on the FAIR data maturity model guidelines and specification (FAIR Data Maturity Model Working Group, 2020). A total of 33 FAIR stakeholders, including research communities, data service providers, standard bodies, and coordination fora participated in the focus group activity between 1st May and 25th May 2020.



4.1 METRICS SPECIFICATION

For a detailed specification of the metrics, see (Devaraju et al., 2020a). The specification follows the template modified from (Wilkinson et al., 2018). The specification covers both the 'what' (metrics) and 'how' aspects (assessment details). Each metric is aligned with the FAIR principles and the CoreTrustSeal requirements (CoreTrustSeal Standards and Certification Board, 2019). The mapping is critical as it indicates to what extent a CoreTrustSeal-certified repository can enable objects' compliance with the FAIR principles as tested through the metrics. Each metric is identified following a standard naming convention. As shown in *Figure 3*, the identifier starts with the shortened form of the project's name, followed by the related FAIR principle identifier and a local identifier. The last part of the identifier clarifies whether the metric will evaluate data or metadata.

The metrics correspond to all or part of one or more FAIR principles with the following exceptions:

- A1.1, A1.2 (communication protocol). We add the metric 'FsF-A1-01M' which evaluates the inclusion of data access level (e.g., public, restricted) and conditions in the metadata. We have defined metrics on standard communication protocols as part of a new version of the metrics (Devaraju et al., 2020b) which is currently under public consultation and will be finalized in the next release of the specification.
- 12 (FAIR vocabularies). The criteria for a FAIR vocabulary require further clarification before an assessment can be designed and implemented.

Figure 3 Anatomy of FAIRsFAIR metric identifier.

The following factors influence the assessment metrics:

- In a functioning FAIR ecosystem (L'Hours and von Stein, 2020), a FAIR assessment depends on context beyond the object itself and beyond the repository as primary curator. Software and services are also key operational dependencies which in turn depend on a range of registries and evaluation approaches. FAIR enabling services and repositories are vital to ensure that research data objects remain FAIR over time (preservation).
- FAIR-aligned repository certification clarifies that a comprehensive FAIRness assessment of digital objects (data and metadata) also requires business information management (e.g., policies, procedures, and workflows).
- Automated testing depends on clear, machine assessable criteria. Some aspects (rich, plurality, accurate, relevant) specified in the FAIR principles still require human mediation and interpretation.
- Until mechanisms for agreeing and managing domain/community-driven criteria such as schemas and usage elements are in place, the tests based on the metrics must focus on generally applicable data and metadata characteristics.
- We recognize that data quality elements (e.g., completeness, correctness, validity, ease of data use) are important for data reuse but are not within the scope of this work.

4.2 ADOPTION AND DISCUSSION

In *Table 2*, we present how the FAIRsFAIR object metrics (prefixed with 'FsF') are related to the RDA FAIR Data Maturity Model indicators, noting cases where improvements or amendments have been made with respect to the maturity model. For further comments on the indicators, see (Hervé L'Hours et al., 2020). At present, the metrics primarily address indicators classified by the RDA WG as essential as well as a subset of other important and useful indicators. Ultimately, we strive to define metrics to cover all FAIR principles as explicitly as possible, addressing data and metadata, and the human and machine perspectives.

As part of the adoption process, we defined assessment details and related resources for each of the object metrics through which practical tests against the metrics can be implemented. To ensure that the proposed methods are transparent and can be further improved, assessment constraints and limitations are specified. The alignment of the object metrics with CoreTrustSeal requirements helps identify areas of overlap, which can be used to unify repository requirements and FAIR object assessment.

Selected indicators have been rephrased and reinterpreted. For example, following the focus group's feedback, we rephrased the indicator (RDA-F4-01M) to avoid technical jargon (i.e., harvested and indexed). We refined the indicator 'RDA-F2-01M' by proposing a minimum set of metadata properties required to enable data findability and citation as specified in existing guidelines, e.g., DataCite,⁸ Earth Science Information Partners (ESIP),⁹ and International Association for Social Science Information Services & Technology (IASSIST),¹⁰ EOSC Datasets Minimum Information (EDMI).¹¹ The indicator 'RDA-A1-01M' is further extended by distinguishing the access condition properties by data types such as public, embargoed, restricted, and metadata-only, as part of the assessment.

In some cases, we merged overlapping indicators. For instance, in agreement with the current PID practice (Wimalaratne and Fenner, 2018), we consider PID resolution as the core functionality of persistent identifiers. Therefore, we combined the indicators (RDA-F1-01D, RDA-A1-03D) into one metric 'FsF-F1-02D'. Inconsistencies of permanent resolutions of PIDs (Klein and Balakireva, 2020) as implemented by PID providers should be handled when implementing the metric. We merged the indicators addressing the I3 principle (qualified references to other (meta)data) into one metric ('FsF-I3-01M'), which examines if metadata includes the links (relations) between the data and its related entities. We do not prescribe a specific set of related entities as a data object may be linked to n-types of entities (e.g., prior version, associated

- 10 https://iassistdata.org/file/community/sigdc/iassist.html.
- 11 https://eosc-edmi.github.io/strategy.

⁸ https://datacite.org/cite-your-data.html.

⁹ https://esip.figshare.com/articles/Data_Citation_Guidelines_for_Earth_Science_Data_Version_2/8441816.

datasets, scholarly article, physical specimen, funder, repository, or platform). The emphasis is on representing the links between data and its associated entities, expressed through relation types, and preferably with persistent Identifiers provided for the related entities.

We defined a new metric (FsF-R1-01MD) that establishes a data content description as essential for assessing data fitness for use (Austin et al., 2019). This metric evaluates if the dataset's content is specified in the metadata, and it is an accurate reflection of the actual data deposited. Data content properties are addressed as part of a plurality of metadata elements; therefore, we map this metric to its closest principle R1 ((Meta)data are released with a clear and accessible data usage license).

5. FROM USE CASES TO APPLICATIONS

Table 3 includes two primary use cases of the project selected from the scenarios developed. Sections 5.1 and 5.2 present the two tools we developed to support FAIR assessment based on the FAIRsFAIR metrics, in support of the use cases.

USE CASE	ASSESSMENT SCENARIO (AS LISTED IN TABLE 1)	ASSESSMENT TOOL
Stakeholders (e.g., institutions, data service providers) offer a generic manual self-assessment tool to educate and raise awareness of researchers on making their data FAIR before publishing the data.	1	FAIR-Aware (section 5.1)
A data service provider (e.g., data repository, data portal or registry) committed to FAIR data provision wants to programmatically measure datasets for their level of FAIRness over time.	3	F-UJI (section 5.2)

5.1 RAISING AWARENESS OF FAIR DATA

The FAIR-Aware online self-assessment tool (*Figure 4*) aims at raising researchers' awareness about the value of making data FAIR before depositing into a repository. Making data FAIR is still an unclear process for many researchers across various disciplines. To help researchers bridge this knowledge gap, FAIR-Aware emphasizes educating and raising awareness of FAIR data rather than measuring the extent to which their datasets are FAIR. It promotes practical understanding of the FAIR data principles and how they can increase data value and impact. The 10 assessment questions are derived from the FAIRsFAIR object metrics specification (Devaraju et al., 2020a), and cover all aspects of the FAIR data principles. Information tips available for each question provide additional explanations and context with practical examples and guidance.

Testing of the beta version was undertaken by 49 external volunteers representing several research community stakeholders (see *Figure 5*). The overall feedback is positive with most of the respondents (60%) finding FAIR-Aware useful for raising awareness about FAIR data principles. This finding highlights the value to the research community of making such support tools available. Practical information tips, clear guidance and the accessible language used to explain often complex terms and definitions were all identified as strengths by the respondents. However, respondents reported difficulties with some questions relating to the use of semantic vocabularies in metadata, community-endorsed metadata, and provenance metadata. The project will address these shortcomings in the information tips and with additional guidance.

The development of FAIR-Aware is iterative and extensive feedback on the metrics as well as the user interface from the testing phase is being incorporated in the next version. Suggestions include providing more discipline specific and data type examples, elaborating on the level of data access and related legal obligations, and making FAIR-Aware available in other languages. The source code is available online¹² and customizable to facilitate adoption by other repositories and as part of FAIRsFAIR engagement and training activities.

13 https://fairaware.dans.knaw.nl.

Devaraju et al. Data Science Journal DOI: 10.5334/dsj-2021-004

Table 3Use cases, relatedscenarios, and tools.

¹² https://github.com/DANS-KNAW/fair-assessment-tool.





Let's assume you have research data almost ready for uploading to a repository: do you already know how you and the repository can work together to make the data as findable, accessible, interoperable and reusable (FAIR) as possible? By guiding you through the assessment process, the FAIR-Aware tool can help you to better understand the FAIR Principles? and how making data FAIR can increase the potential value and impact of your data.

FAIR-Aware is an disciplinary-agnostic online tool developed by the FAIRsFAIRC* project. Different scientific communities can adapt it to their own use. You should, however, have a target dataset in mind to be able to answer the questions and complete the assessment.

The tool is not meant to give you a score for the FAIRness of a specific dataset.

The assessment starts with a few questions 'about you' followed by 10 questions about FAIR. For each question additional information and guidance can be displayed (click on the "r" icon). The majority of the questions will help you assess your current level of awareness about what actions are needed to make data FAIR. At the end, your feedback will help us improve FAIR-Aware and make it as user-friendly as possible. You will need between 10 and 30 minutes to complete the assessment depending on your familiarity with the subject and issues covered.

The FAIRsFAIR Team (DANS, DCC, UniHB)

Find out more about FAIRsFAIR on the project's website 🗷. If you have any questions, drop us an e-mail. 🖂

About you \varTheta

Which research domain do you work in?	Domain •	
Which of the following describes your role? Please select all that apply.	Researcher Policy maker Research support (e.g. data steward, curator, data manager, librarian, information technology professional)	C Funder Publisher Other
Which of the following types of organisations best describe your employer? Please select all that apply.	Research Infrastructure/eInfrastructure (e.g. data repository, service provider, library) University Research Performing Organisation Government eInfrastructure (e.g. repository or scientific data provider)	Funding Body Publisher Industry Other
FA	R questions 👁	
1. / un	IDABLE Are you aware that a dataset should be assign ique and persistent identifier when deposited pository?	

 Are you aware that a dataset should be assigned a globally unique and persistent identifier when deposited with a data repository? 	O Yes No
2. Are you aware that when you deposit a dataset with a repository, you will need to provide some details (known as discovery metadata) in order to make the data findable, understandable and reusable to others?	○ Yes ○ No
3. Are you aware that the repository providing access to your dataset should make the metadata describing your datasets available in a format readable by machines as well as humans? ⁽¹⁾	○ Yes ○ No

Figure 4 FAIR-Aware self-assessment tool.¹³

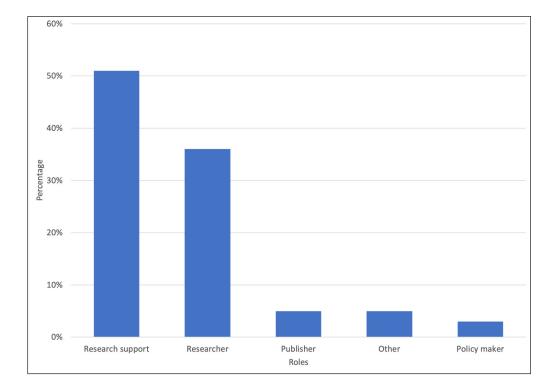


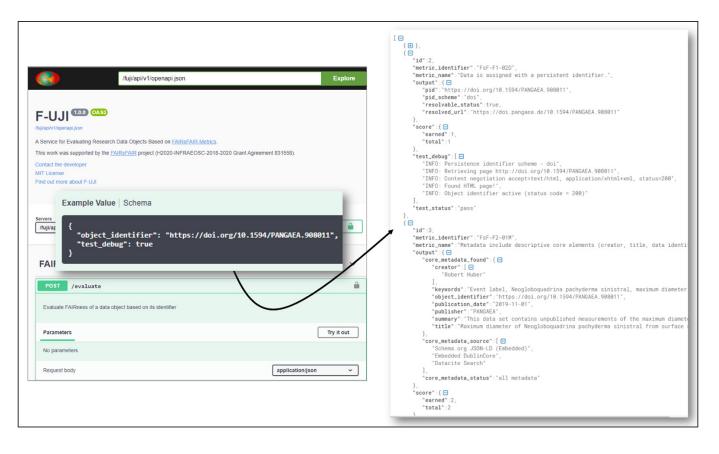
Figure 5 Testers covered a total of 59 roles with a majority identifying themselves as research support staff, followed by researchers (n = 49).

Data Science Journal DOI: 10.5334/dsj-2021-004

5.2 ASSESSING PUBLISHED DATASETS FROM TRUSTWORTHY REPOSITORIES

'FAIR differs in that it describes concise, domain-independent, high-level principles that can be applied to a wide range of scholarly outputs' (Wilkinson et al., 2016). An automated assessment of data object FAIRness needs to cover a broad range of disciplinary data offerings, and consequently should focus on a rather small set of domain-agnostic best practices and standards which evolved in recent years. We developed an automated assessment tool (F-UJI) (Devaraju and Huber, 2020) for piloting the FAIR assessment of published data objects from selected trustworthy data repositories based on the core metrics outlined in section 4.1. The tool (*Figure 6*) performs an assessment starting from a data object identifier (e.g., PID or URL) and is based on existing Web standards and best practices endorsed by persistent identifier (PID) providers for research data. It utilizes several external resources to enable programmatic assessment of a data object, such as re3data¹⁴ and DataCite¹⁵ APIs, SPDX License List,¹⁶ RDA Metadata Standards Catalog,¹⁷ and Linked Open Vocabularies (LOV).¹⁸ For comprehensive information on the tests implemented through the service, see (Devaraju et al., 2020a).

Devaraju et al. Data Science Journal DOI: 10.5334/dsj-2021-004

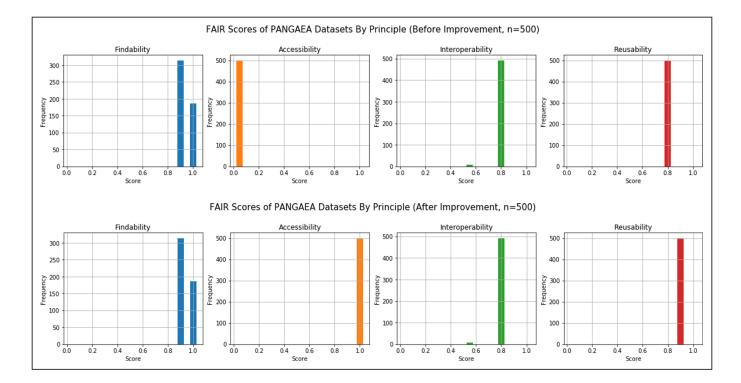


We first tested the service with 500 published data objects from two data repositories (PANGAEA¹⁹ and WDCC CERA²⁰). Based on the results of an iterative consultation process, we provided recommendations to the repositories for improving the FAIRness of the data objects. For example, *Figure 7* shows the scores of 500 PANGAEA datasets for each FAIR principle, before and after the improvement of the metadata of the datasets. As part of the first iterative improvement, PANGAEA prioritized improving the access level (Accessibility) and data content descriptions (Reusability) following our recommendations. We anticipate the data center will improve its data findability and interoperability as part of the next iteration of the process.

Figure 6 An automated assessment of the FAIRness of data objects through the F-UJI service.

14 https://www.re3data.org.

- 15 https://support.datacite.org/docs/api.
- 16 https://spdx.org/licenses.
- 17 https://rdamsc.bath.ac.uk.
- 18 https://lov.linkeddata.es/dataset/lov.
- 19 https://www.pangaea.de.
- 20 https://cera-www.dkrz.de/WDCC/ui/cerasearch.



The improvement of WDCC datasets are in progress. The two repositories provided some feedback to improve the F-UJI service, primarily fine tuning the assessment based on various levels of objects (e.g., experiment, data group and dataset), and elaborating the properties representing data provenance information. Further pilots will be undertaken with the repositories selected for in-depth collaboration through the FAIRsFAIR open calls,²¹ for example Phaidra-Italy and DataverseNO, and repositories collaborating with the project such as CSIRO Data Access Portal²² and DataverseNL.²³

FAIR-enabling services (e.g., repositories, metadata standards, licenses, and policy registries) are essential to support a fully automated evaluation, specifically when not all relevant metadata required by the assessment service are embedded in the data landing pages or metadata of datasets. Thus, planned work includes exploring the potential for interfacing the assessment tool with registries (e.g., FAIRsharing²⁴) to increase the level of automation.

6. CONCLUSIONS

The paper described how the RDA recommendation 'FAIR Data Maturity Model: specification and guidelines' has been adopted and adapted to what can be realistically tested to assess FAIR data objects. We presented core object assessment metrics built on the recommendation, and their pilot applications in two priority use cases, before or after data deposit in trustworthy data repositories. Testing of the tools to date has helped researchers to become more FAIR-Aware and repositories to assess their FAIR-enabling services. Early testing has motivated participating repositories to already begin improving their practices. Below we share some of the initial lessons learned.

From our experience of elaborating the RDA FAIR Data Maturity indicators in terms of metrics, and implementing and testing these metrics in practice, we want to emphasize that the development of FAIR metrics is a continuous process, therefore it should be integrated within an iterative consultation process to incorporate the feedback from the metrics' implementation.

Since FAIR is a journey, testing the metrics iteratively with actual datasets and different users (e.g., through assessment tools) at different stages of the research data cycle is vital to apply

- 23 https://dataverse.nl.
- 24 https://fairsharing.org.

Figure 7 FAIR scores of the PANGAEA datasets before (upper part) and after improvement of metadata (lower part).

²¹ https://www.fairsfair.eu/application-results-open-call-data-repositories.

²² https://data.csiro.au.

the metrics into practice, and to identify opportunities and critical areas of the improvement of FAIR data and enabling-services. We significantly improved the metrics and their assessment methods by communicating their known limitations and opportunities openly and transparently in the metrics' specification.

As technology as well as the community requirements will evolve over time, it is crucial to revisit the FAIR principles and the corresponding indicators to better interpret and implement them. For example, assumptions that overgeneralize the permanent identification of data and metadata objects in practice will influence the implementation of assessments and their results and continued access to metadata depends on a data repository's sustainability and its preservation practices.

FAIR object assessment is a component of the FAIR ecosystem and requires FAIR-enabling services to be developed and refined in parallel. Trustworthy data repositories play an important role to ensure continued access to and long-term preservation of the objects and their metadata. The role of data services providers in enabling FAIR should be recognized and appreciated as they are 'proxies' between different FAIR stakeholders (e.g., researchers and funders).

As part of the planned work, the metrics and pilot applications will go through further iterations of improvement based on feedback from the community. FAIRsFAIR will continue to support the wider use of these tools and to refine them over the final 18 months of the project. Any resulting revisions to the indicators and their validation (or otherwise) through testing will be incorporated into the planned RDA Maintenance phase for the RDA Data Maturity Indicators. In addition, the project team will propose a badging scheme to present results of the data object assessment. Furthermore, next steps for FAIRsFAIR will explore a broader range of use cases to evaluate the metrics in applications in more lifecycle phases and with a larger variety of stakeholders trying to address a wider range of the scenarios laid out in *Table 1*. Focus will be on the work with CoreTrustSeal and developing concepts and workflows to integrate object assessment into repository certification (scenario 4).

The goal of the FAIRsFAIR project is to increase the availability and reuse of FAIR data. The metrics and assessment tools that we have developed help to realize this goal by supporting researchers and service providers to put FAIR into practice.

ETHICS AND CONSENT

In open-ended questions, which were part of the feedback section in FAIR-Aware, we asked participants not to provide any personal details. No personal details of the participants of the focus group were included in the published metric specification.

ACKNOWLEDGEMENTS

This paper was supported by the RDA Europe 4.0 project that has received funding from the European Union's Horizon 2020 research and innovation programme under grant agreement No 777388.

FUNDING INFORMATION

This work was carried out under the FAIRsFAIR project that has received funding from the European Commission's Horizon 2020 research and innovation programme under grant agreement No 831558.

COMPETING INTERESTS

The authors have no competing interests to declare.

AUTHOR INFORMATION

The primary author was affiliated with PANGAEA, Center for Marine Environmental Sciences (MARUM) at the University of Bremen when the work was conducted.

AUTHOR AFFILIATIONS

Anusuriya Devaraju 🕩 orcid.org/0000-0003-0870-3192 Terrestrial Ecosystem Research Network (TERN), University of Queensland, Australia Mustapha Mokrane D orcid.org/0000-0002-0925-7983 Data Archiving and Networked Services (DANS), Netherlands Linas Cepinskas D orcid.org/0000-0002-9292-4897 Data Archiving and Networked Services (DANS), Netherlands Robert Huber D orcid.org/0000-0003-3000-0020 PANGAEA, Center for Marine Environmental Sciences (MARUM), University of Bremen, Germany Patricia Herterich D orcid.org/0000-0002-4542-9906 Digital Curation Centre (DCC), University of Edinburgh, UK Jerry de Vries D orcid.org/0000-0002-8287-7185 Data Archiving and Networked Services (DANS), Netherlands Vesa Akerman 🕩 orcid.org/0000-0003-0612-2378 Data Archiving and Networked Services (DANS), Netherlands Hervé L'Hours () orcid.org/0000-0001-5137-3032 UK Data Archive, UK Data Service, University of Essex, UK Joy Davidson 🕩 orcid.org/0000-0003-3484-7675 Digital Curation Centre (DCC), University of Glasgow, UK Michael Diepenbroek D orcid.org/0000-0003-3096-6829 PANGAEA, Center for Marine Environmental Sciences (MARUM), University of Bremen, Germany

REFERENCES

- Austin, C, Cousijn, H, Diepenbroek, M, Petters, J, Soares, E and Silva, M. 2019. WDS/RDA Assessment of Data Fitness for Use WG Outputs and Recommendations. DOI: http://doi.org/10.15497/rda00034
- CoreTrustSeal Standards and Certification Board. 2019. CoreTrustSeal Trustworthy Data Repositories Requirements: Extended Guidance 2020–2022. DOI: https://doi.org/10.5281/zenodo.3632533
- **Devaraju, A** and **Herterich, P.** 2020. D4.1 Draft Recommendations on Requirements for FAIR Datasets in Certified Repositories. *Zenodo*. DOI: https://doi.org/10.5281/zenodo.3678716
- Devaraju, A and Huber, R. 2020. F-UJI An Automated FAIR Data Assessment Tool. Zenodo. DOI: https:// doi.org/10.5281/zenodo.4063720
- Devaraju, A, Huber, R, Mokrane, M, Cepinskas, L, Davidson, J, Herterich, P, L'Hours, H, de Vries, J and White, A. 2020a. FAIRsFAIR Data Object Assessment Metrics (No. v0.3). Zenodo. DOI: https://doi. org/10.5281/zenodo.3934401
- Devaraju, A, Huber, R, Mokrane, M, Herterich, P, Cepinskas, L, de Vries, J, L'Hours, H, Davidson, J and White, A. 2020b. FAIRsFAIR Data Object Assessment Metrics (No. v0.4). Zenodo. DOI: https://doi. org/10.5281/zenodo.4081213
- Devaraju, A, Mokrane, M, Herterich, P, de Vries, J, Davidson, J, Huber, R and Cepinskas, L. 2020c. FAIRsFAIR Data Object Assessment Metrics (No. v0.2). *Zenodo*. DOI: https://doi.org/10.5281/ zenodo.3775794
- **European Commission Expert Group on FAIR Data.** 2018. Turning FAIR into Reality: Final Report and Action Plan from the European Commission Expert Group on FAIR data. DOI: https://doi. org/10.2777/1524
- **FAIR Data Maturity Model Working Group.** 2020. FAIR Data Maturity Model: Specification and Guidelines. DOI: https://doi.org/10.15497/RDA00050
- **FORCE11.** 2014. The FAIR Data Principles [WWW Document]. FORCE11. URL *https://www.force11.org/group/fair*
- Herczog, E, Russell, K, Peristeras, V and Dekkers, M. 2019. FAIR Data Maturity Model. https://www. rd-alliance.org/system/files/documents/20191023_FAIR_WG_slides_v0.08.pdf.
- Klein, M and Balakireva, L. 2020. On the Persistence of Persistent Identifiers of the Scholarly Web. Lect. Notes Comput. Sci, 102–115. DOI: https://doi.org/10.1007/978-3-030-54956-5_8
- L'Hours, H, Devaraju, A, von Stein, I and Mokrane, M. 2020. FAIRsFAIR Comments Response on RDA FAIR Data Maturity Model Working Group (2020). FAIR Data Maturity Model: specification and guidelines. DOI: https://doi.org/10.5281/zenodo.3827109
- L'Hours, H and von Stein, I. 2020. FAIR Ecosystem Components: Vision.Zenodo. DOI: https://doi. org/10.5281/zenodo.3734273
- Wilkinson, MD, Dumontier, M, Aalbersberg, IjJ, Appleton, G, Axton, M, Baak, A, Blomberg, N, Boiten, J-W, Santos, LB. da S, Bourne, PE, Bouwman, J, Brookes, AJ, Clark, T, Crosas, M, Dillo, I, Dumon, O, Edmunds, S, Evelo, CT, Finkers, R, Gonzalez-Beltran, A, Gray, AJG, Groth, P, Goble, C, Grethe, JS, Heringa, J, Hoen, PAC 't, Hooft, R, Kuhn, T, Kok, R, Kok, J, Lusher, SJ, Martone, ME, Mons, A,

Packer, AL, Persson, B, Rocca-Serra, P, Roos, M, van Schaik, R, Sansone, S-A, Schultes, E, Sengstag, T, Slater, T, Strawn, G, Swertz, MA, Thompson, M, van der Lei, J, van Mulligen, E, Velterop, J, Waagmeester, A, Wittenburg, P, Wolstencroft, K, Zhao, J and Mons, B. 2016. The FAIR Guiding Principles for scientific data management and stewardship. *Sci. Data*, 3: 1–9. DOI: *https://doi. org/10.1038/sdata.2016.18*

Wilkinson, MD, Sansone, S-A, Schultes, E, Doorn, P, Bonino da Silva Santos, LO and Dumontier, M. 2018. A Design Framework and Exemplar Metrics for FAIRness. Sci. Data, 5. DOI: https://doi.org/10.1038/ sdata.2018.118

Wimalaratne, S and Fenner, M. 2018. D2.1 PID Resolution Services Best Practices. DOI: https://doi. org/10.5281/zenodo.1324300 Devaraju et al. Data Science Journal DOI: 10.5334/dsj-2021-004

TO CITE THIS ARTICLE:

Devaraju, A, Mokrane, M, Cepinskas, L, Huber, R, Herterich, P, de Vries, J, Akerman, V, L'Hours, H, Davidson, J and Diepenbroek, M. 2021. From Conceptualization to Implementation: FAIR Assessment of Research Data Objects. *Data Science Journal*, 20: 4, pp. 1–14. DOI: https:// doi.org/10.5334/dsj-2021-004

Submitted: 08 August 2020 Accepted: 15 January 2021 Published: 03 February 2021

COPYRIGHT:

© 2021 The Author(s). This is an open-access article distributed under the terms of the Creative Commons Attribution 4.0 International License (CC-BY 4.0), which permits unrestricted use, distribution, and reproduction in any medium, provided the original author and source are credited. See http://creativecommons.org/ licenses/by/4.0/.

Data Science Journal is a peerreviewed open access journal published by Ubiquity Press.

##